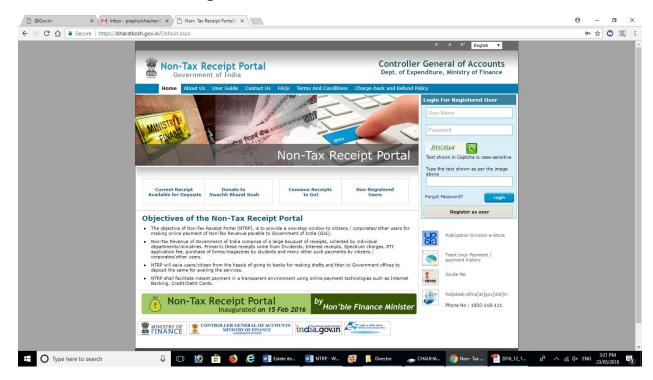
इस संस्थान के पक्ष में जमा की जाने वाली शासकीय राशि को NTRP Portal के माध्यम से शासकीय खाते में जमा करने की प्रकिया निम्नलिखित है -

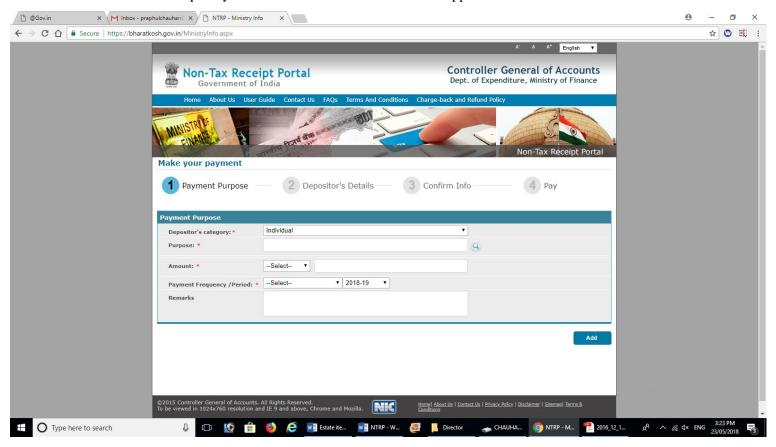
1. सर्वप्रथम bharatkosh.gov.in पर जायें



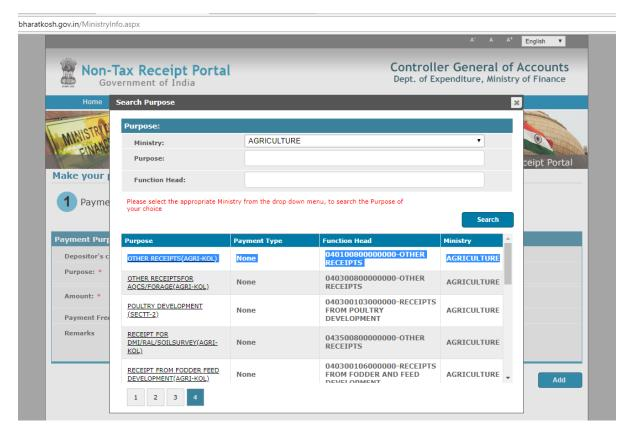
2. Select Option - Non-Registered Users



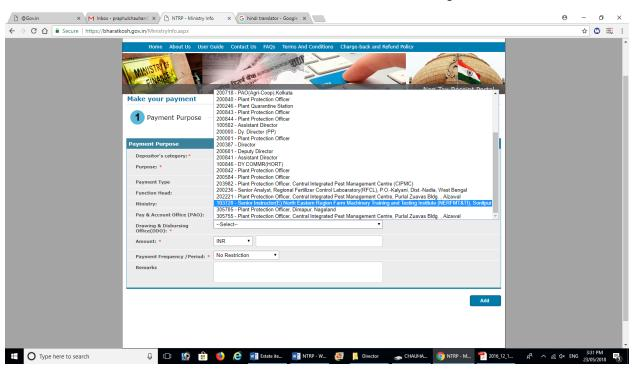
3. Subsequently the below mentioned screen will be appear –



- 4. Nothing to do in Depositor's Category.
- 5. Click on the search logo under purpose column, the below mentioned scree will be appear, select the marked Function Head **04010080000000-OTHER RECEIPTS.**



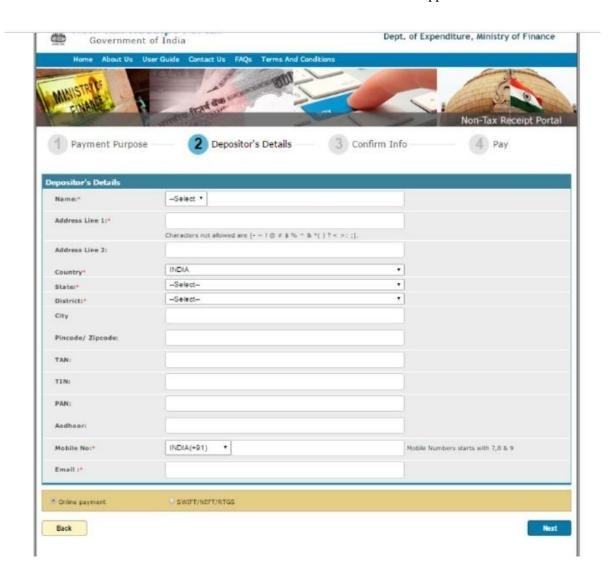
6. After select the purpose, the below mentioned screen will be appear, Nothing to do in Pay & Accounts Office Column, Select DDO – 103720 marked in the screen given below–



- 7. Fill the amount to be credited to the Institute's account.
- 8. Remarks Why are you depositing the amount?
- 9. After click on the add button the below mentioned page will be appear –



10. After click on the Next button the below mentioned screen appear –



- 11. Fill the depositor's details, select the online payment mode, click next and choose the payment method viz. Credit Card, Debit Card, Online Banking or as listed on the webpage.
- 12. After deposit the amount successfully, it is necessary to take print the receipt for submit in the office